

# Six

















### twelve





### sixteen





# three





### seven
























## four






# eight






### fourteen



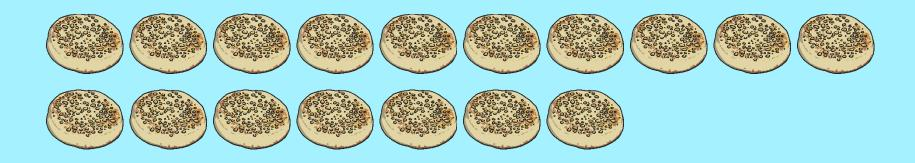


# eleven






### seventeen





### five







# nineteen




### two








# nine





# eighteen






### ten






### twenty






### thirteen





### fifteen





#### Thanks for not printing this page!

Simply print from page 2 in your printing options to avoid wasted paper & inkl



...your first choice for easy to use, trusted and high quality teaching materials for educators and parents worldwide - professionally crafted materials with a personal touch.



one

two

three

four



five

Six

seven

eight



nine

ten

eleven

twelve



### thirteen

fourteen

fifteen

sixteen



### seventeen

eighteen

nineteen

twenty



#### Thanks for not printing this page!

Simply print from page 2 in your printing options to avoid wasted paper & inkl



...your first choice for easy to use, trusted and high quality teaching materials for educators and parents worldwide - professionally crafted materials with a personal touch.



one

two

three

four



fine

Six

seven

eight



nine

ten

eleven

twelve



### thirteen

fourteen

fifteen

sixteen



seventeen

eighteen

nineteen

twenty



#### Thanks for not printing this page!

Simply print from page 2 in your printing options to avoid wasted paper & inkl



...your first choice for easy to use, trusted and high quality teaching materials for educators and parents worldwide - professionally crafted materials with a personal touch.



one

two

three

four



# five

Six

seven

eight



### nine

ten

eleven

twelve



### thirteen

twinkl.co.uk

### fourteen

fifteen

sixteen



### seventeen

# eighteen

nineteen

twenty



#### Thanks for not printing this page!

Simply print from page 2 in your printing options to avoid wasted paper & inkl



...your first choice for easy to use, trusted and high quality teaching materials for educators and parents worldwide - professionally crafted materials with a personal touch.



#### **Teacher Notes: Guess my word**

#### Read and write numbers from 1 to 20 in numerals and words.

Game to help children build up recognition of number words.

#### **Playing the Game**

- Dashes will appear on the presentation slide.
- Children can work individually, in pairs or small groups to discuss the possibilities from the number of letters they see on the whiteboard.
- When the first letter appears discuss what the possibilities are now? Are there less options or the same why?
- Teacher can decide how many letters (if any) to give the children before asking them to write the word on a whiteboard.
- Give a point to each group which selects the correct word.
- Children could then make the number with concrete resources or select the number card which matches the word. Or write the number on their whiteboard.
- Again click on the presentation to reveal the number of objects and the number.

#### **Note**

It could be helpful to have the included number word cards displayed nearby for some children to refer to.

